

Secretary of Education: Joseph Graves

ALL DISTRICTS

STATE OF SOUTH DAKOTA Grade Levels: K-12

Students Districts Schools **Teachers** The data will be available in 693 138,075 149 january 2024. **Race/Ethnicity Additional Services** American Indian/Alaska Nat Economically Disadvantaged 10.4% 32.3% Asian 1.6% English Learners 4.9% Black/African American 3.2% 138,075 Foster Care 1.2% Hispanic/Latino 8.0% 1.6% Homeless Native Hawaiian/Pacific Is 0.1% 0.4% Migrant Two or More Races 5.8% Military Connected 1.4% White/Caucasian 70.9% Students with Disabilities 15.4% **English Language Arts** Mathematics Science 25%





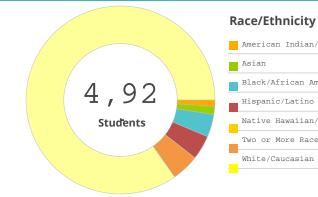


Access

ADDITIONAL STATE DETAILSAttendance<br/>RateChronic<br/>Absenteeism<br/>RateDropout<br/>RateAdvanced<br/>Placement<br/>Enrollment86%21%2%3,733



Grade Levels: KG-12



### **Additional Services**

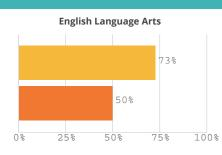
American Indian/Alaska Nat	1.1%	Economically Disadvantaged	13.0%
Asian	1.5%	English Learners	2.5%
Black/African American	3.8%	Foster Care	0.9%
Hispanic/Latino	4.1%	Homeless	0.3%
Native Hawaiian/Pacific Is	0.1%	Migrant	0.1%
Two or More Races	4.8%	Military Connected	3.5%
White/Caucasian	84.7%	Students with	14.3%
		Disabilities	TI.3%

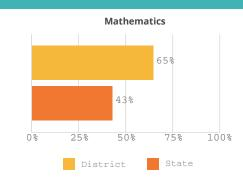
# Teachers

The data will be available in january 2024.

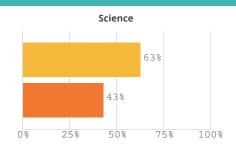
# Administrators

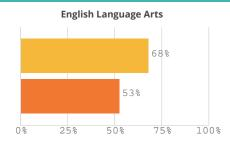
The data will be available in january 2024.





STUDENT PERFORMANCE

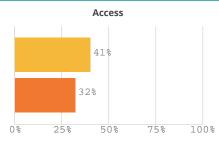


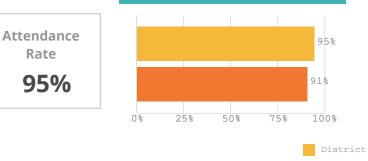


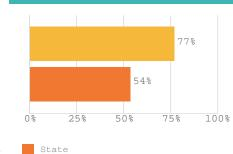
Mathematics 68% 48% 0% 25% 50% 75% 100%

State

District







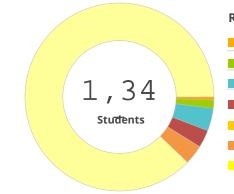
Chronic Absenteeism Rate 11%



## BRANDON VALLEY HIGH SCHOOL BRANDON VALLEY

Principal: Mark Schlekeway

Grade Levels: 09-12



#### SCHOOL ENROLLMEN

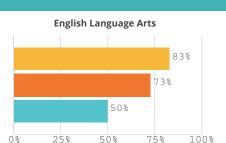
Race/Ethnicity		Additional Services			
American Indian/Alaska Nat	0.5%	Economically Disadvantaged	10.7%		
Asian	1.6%	English Learners	2.4%		
Black/African American	3.7%	Foster Care	0.7%		
Hispanic/Latino	3.1%	Homeless	0.1%		
Native Hawaiian/Pacific Is	0.2%	Migrant	0.2%		
Two or More Races	3.2%	Military Connected	2.4%		
White/Caucasian	87.8%	Students with	11.1%		
		Disabilities			

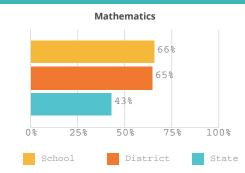
# Teachers

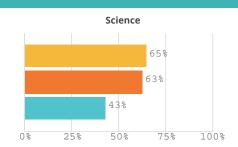
The data will be available in january 2024.

### Administrators

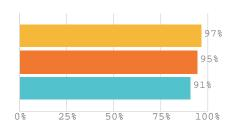
The data will be available in january 2024.



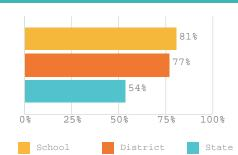




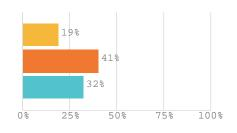
HIGH SCHOOL COMPLETION



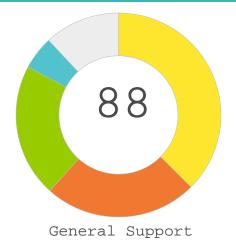
COLLEGE AND CAREER READINESS



#### ENGLISH LEARNERS ON TRACK



#### OVERALL SCOR



Student Performance					94%
	20.0			-	40.0
	37.6	points	s out	οİ	40.0
<b>High School Completio</b>	on				97%
	24.1 p	oints d	out o	f	25.0
College and Career Re	adiness	;			85%
	21.2	points	out	of	25.0
English Language Lear	ner Pro	ogress			51%
	5.1	points	out	of	10.0
Overall Score					88%
	88.0	points	out	of	100.0

Chronic Absenteeism Rate **22%**