Grade Levels: K-12



Secretary of Education: Joseph Graves

**Districts** 

149

Schools

693


**Teachers** 

The data will be available in january 2024.

Students

138,075















**Attendance** Rate

86%

Chronic **Absenteeism** Rate

21%

**Dropout** Rate

2%

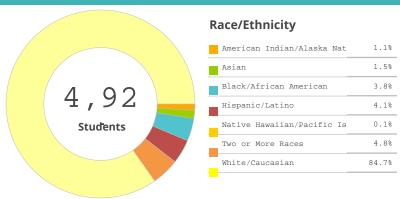
**Advanced Placement Enrollment** 

3,733

# **BRANDON VALLEY**

Grade Levels: KG-12

Superintendent: Larson, Jarod



## **Additional Services** Economically 13.0% Disadvantaged English Learners 2.5% Foster Care 0.9% Homeless 0.3% 0.1% Migrant Military Connected 3.5% Students with 14.3%

Disabilities

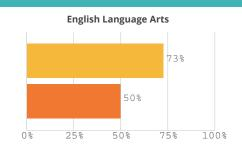
# **Teachers**

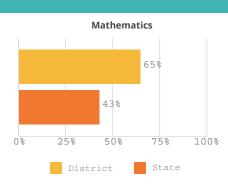
The data will be available in january 2024.

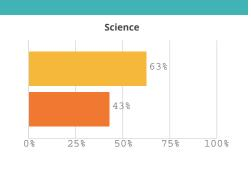
# **Administrators**

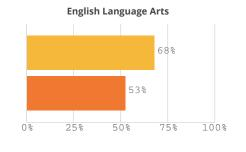
The data will be available in january 2024.

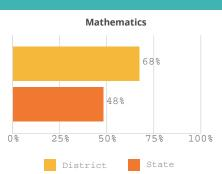
# STUDENT PERFORMANCE





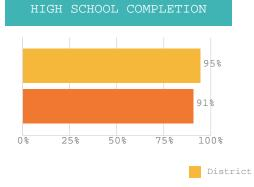


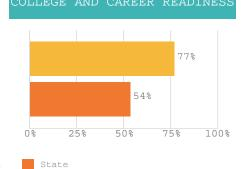






# **Attendance** Rate 95%





Chronic **Absenteeism** Rate 11%

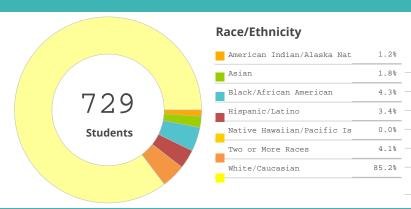


# **BRANDON VALLEY MIDDLE SCHOOL**

BRANDON VALLEY

Principal: Amanda Nelson Grade Levels: 07-08

# SCHOOL ENROLLMENT



# Additional Services Economically 13.0% Disadvantaged English Learners 1.8%

English Learners	1.0%
Foster Care	0.4%
Homeless	0.1%
Migrant	0.1%
Military Connected	3.4%
Students with Disabilities	11.4%

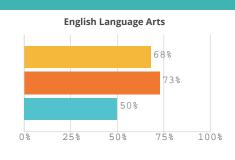
# Teachers

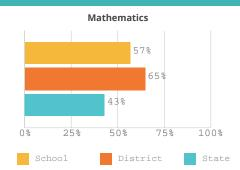
The data will be available in january 2024.

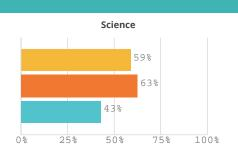
# **Administrators**

The data will be available in january 2024.

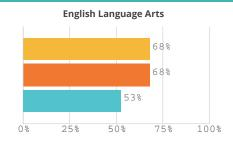
# STUDENT PERFORMANCE

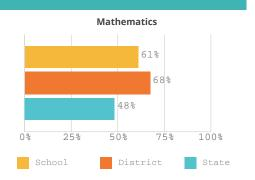




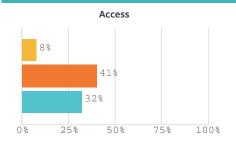


## STUDENT PROGRESS

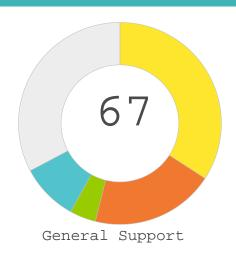


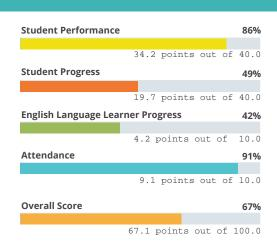


## ENGLISH LEARNERS ON TRACK



## OVERALL SCORE





Attendance Rate **91%** 

Chronic
Absenteeism
Rate
11%